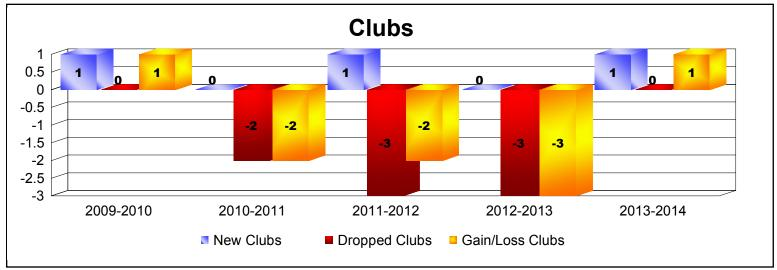
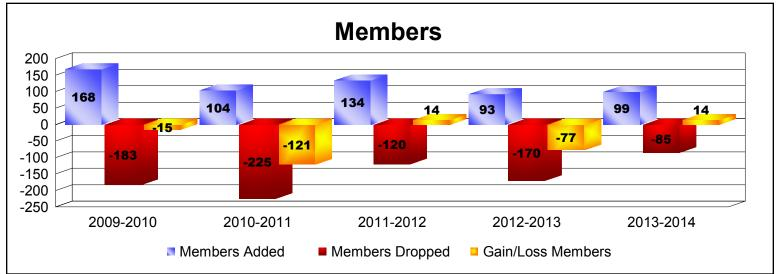
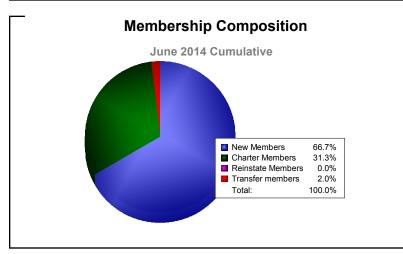
District 8 L

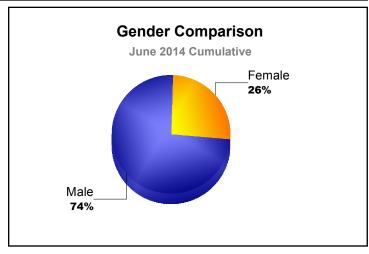
As of June 2014 Cumulative

Year	New Clubs	Dropped Clubs	Gain/ Loss Clubs	New Members	Charter Members	Reinstate Members	Transfer Members	Total Member Added	Total Members Dropped	Gain/ Loss Members
2009-2010	1	0	1	116	40	10	2	168	-183	-15
2010-2011	0	-2	-2	96	0	4	4	104	-225	-121
2011-2012	1	-3	-2	71	57	4	2	134	-120	14
2012-2013	0	-3	-3	82	5	1	5	93	-170	-77
2013-2014	1	0	1	66	31	0	2	99	-85	14
Average	1	-2	-1	86	27	4	3	120	-157	-37









MBR0065 Page 1 of 1 9/2/2014 12:31:59PM